PLAN D 1 BEDROOM 518 SQ. FT.

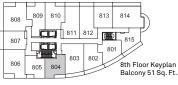
SUITE 304 - 804







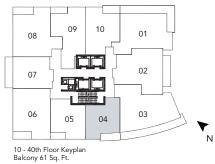




PLAN D 1 BEDROOM 518 SQ. FT.

SUITE 1004 - 4004

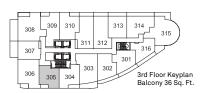




PLAN E 1 BEDROOM 525 SQ. FT.

SUITE 305 - 805









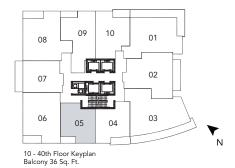


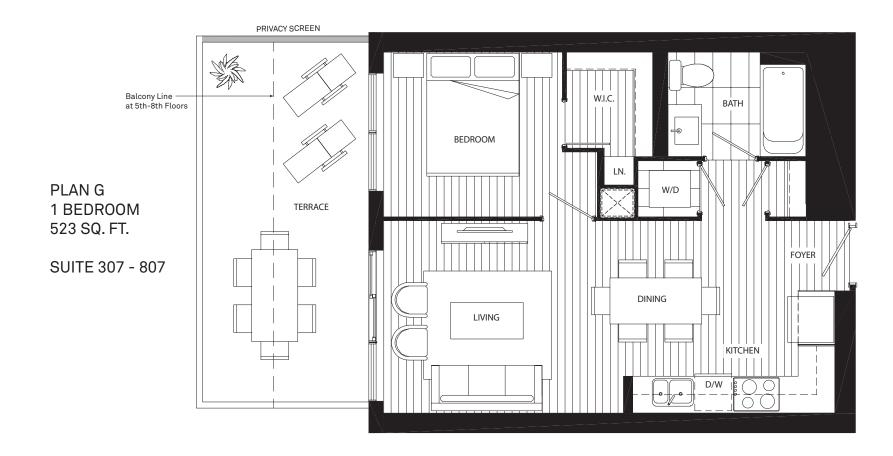


PLAN E 1 BEDROOM 525 SQ. FT.

SUITE 1005 - 4005



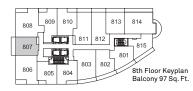








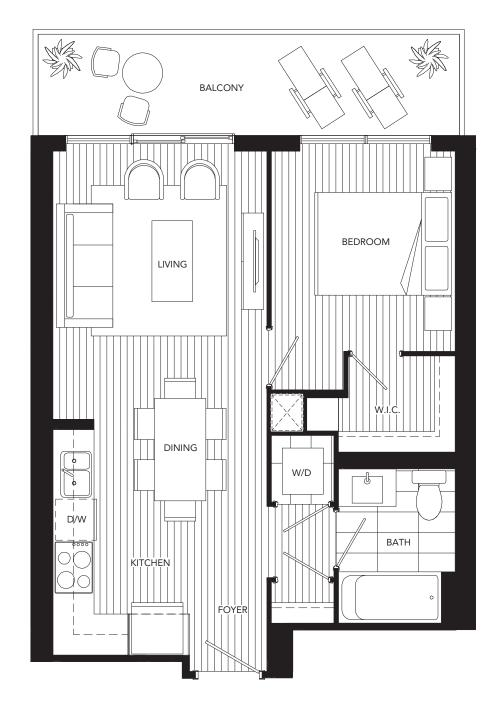






PLAN G 1 BEDROOM 523 SQ. FT.

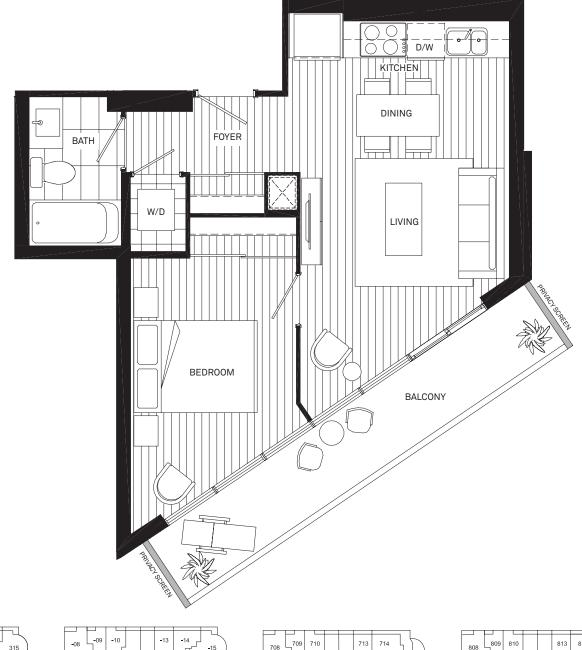
SUITE 1007 - 4007







SUITE 316 - 616 715 - 815



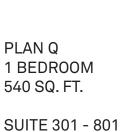






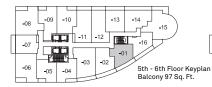






D/W FOYER KITCHEN DINING **BATH** W.I.C. W/D LIVING **BEDROOM BALCONY**





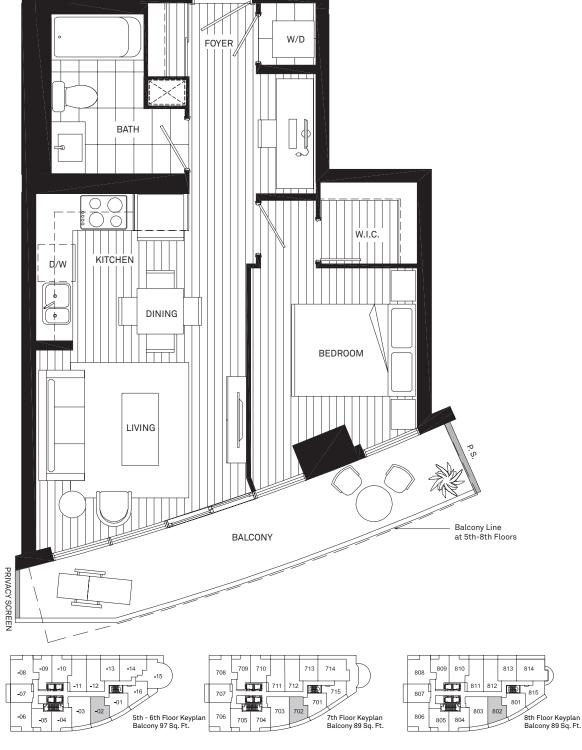






PLAN R 1 BEDROOM 536 SQ. FT.

SUITE 302 - 802

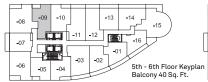


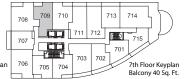
PLAN I 1 BEDROOM + DEN 657 SQ. FT.

SUITE 309 - 809







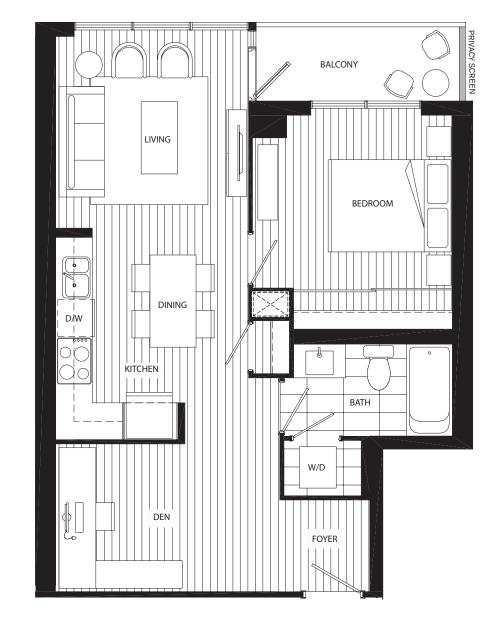






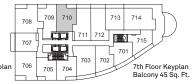
PLAN J 1 BEDROOM + DEN 630 SQ. FT.

SUITE 310 - 810









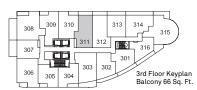




PLAN K 1 BEDROOM + DEN 676 SQ. FT.

SUITE 311 - 811











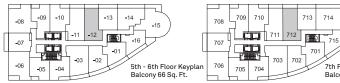


PLAN L 1 BEDROOM + DEN 667 SQ. FT.

SUITE 312 - 812









714

7th Floor Keyplan

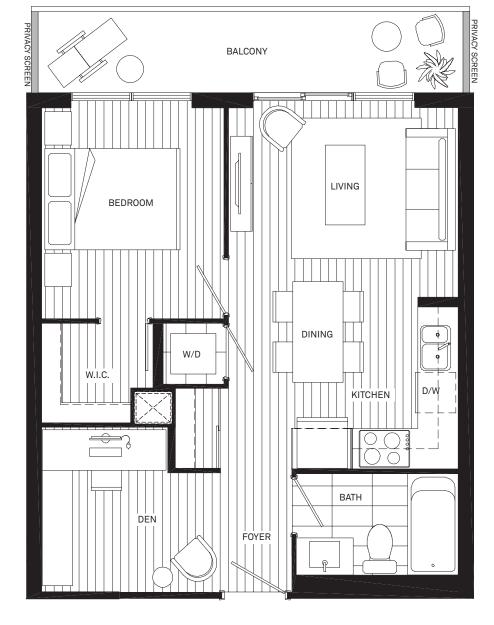
Balcony 66 Sq. Ft.

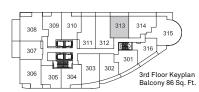
701



PLAN M 1 BEDROOM + DEN 532 SQ. FT.

SUITE 313 - 813









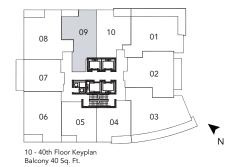




PLAN I 1 BEDROOM + DEN 657 SQ. FT.

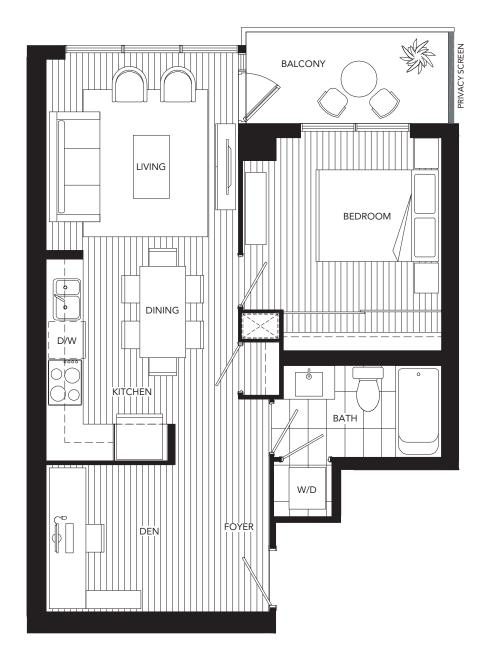
SUITE 1009 - 4009

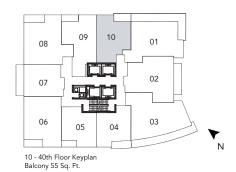




PLAN J 1 BEDROOM + DEN 603 SQ. FT.

SUITE 1010 - 4010





PLAN A 2 BEDROOM 804 SQ. FT.

SUITE 1001 - 4001





PLAN C 2 BEDROOM 904 SQ. FT.

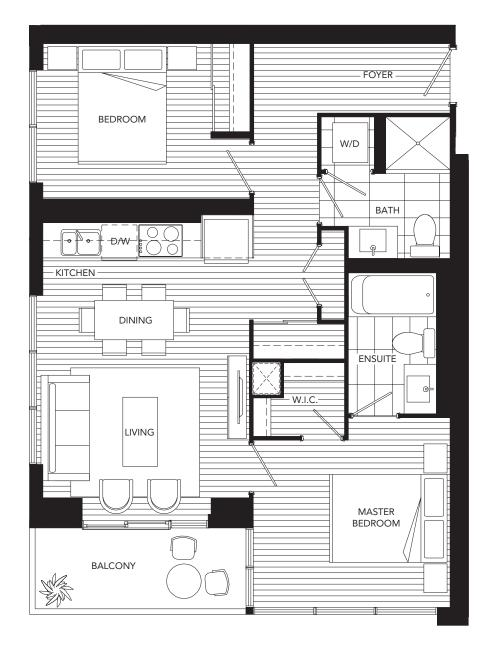
SUITE 1003 - 4003





10 - 40th Floor Keyplan Balcony 200 Sq. Ft. PLAN F 2 BEDROOM 746 SQ. FT.

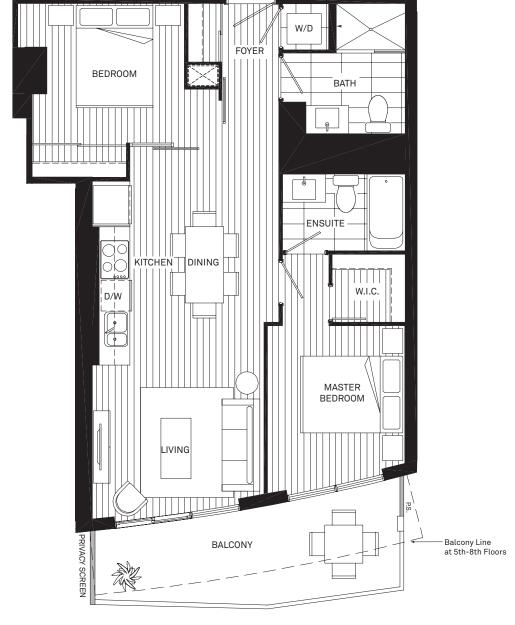
SUITE 1006 - 4006





PLAN S 2 BEDROOM 755 SQ. FT.

SUITE 303 - 803







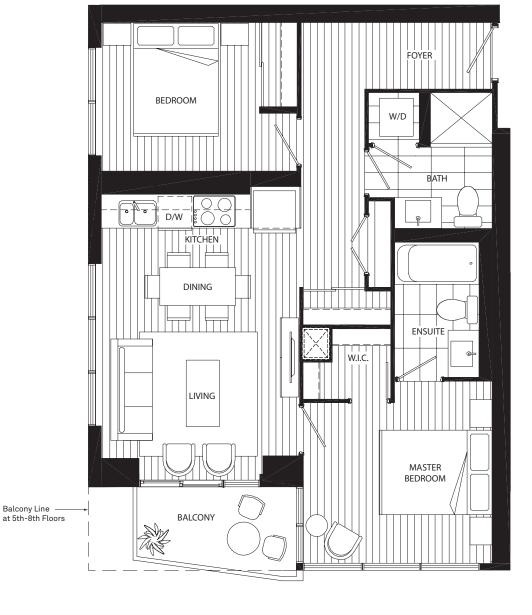






PLAN F 2 BEDROOM 746 SQ. FT.

SUITE 306 - 806













PLAN N 2 BEDROOM 644 SQ. FT.

SUITE 314 - 614

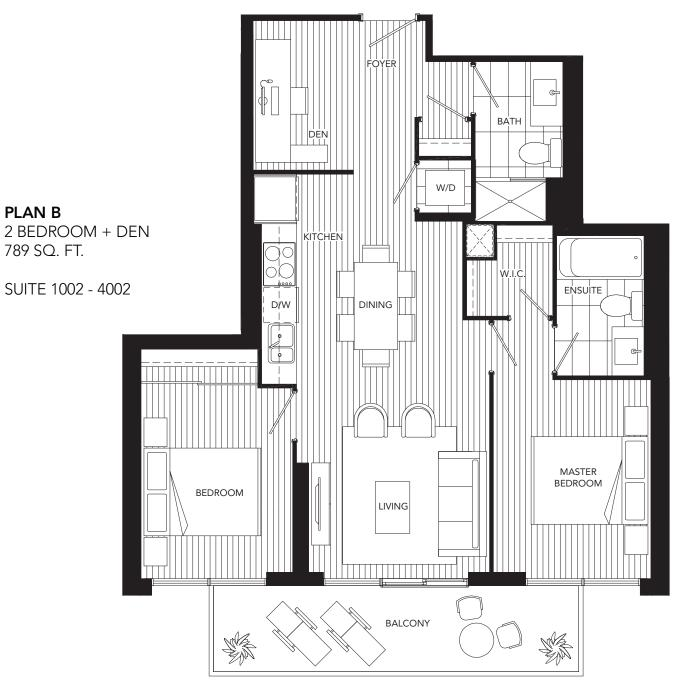






PLAN B

789 SQ. FT.





10 - 40th Floor Keyplan Balcony 102 Sq. Ft.

PLAN H 2 BEDROOM + DEN 794 SQ. FT.

SUITE 1008 - 4008



01

02

03

07

06

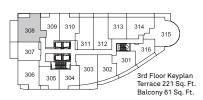
10 - 40th Floor Keyplan Balcony 60 Sq. Ft.

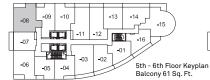
05

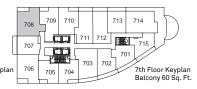
PLAN H 2 BEDROOM + DEN 794 SQ. FT.

SUITE 308 - 808

BALCONY MASTER **BEDROOM** LIVING **ENSUITE** W.I.C. DINING KITCHEN D/W W/D TERRACE ON 3RD FLOOR ONLY DEN BEDROOM FOYER BATH PRIVACY SCREEN







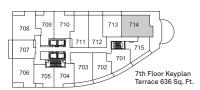






PLAN T 2 BEDROOM + DEN 840 SQ. FT.

SUITE 714 - 814







SUITE 315 - 615

